Label-wise Aleatoric and Epistemic Uncertainty Quantification

Abstract

We present a novel approach to uncertainty quantification in classification tasks based on label-wise decomposition of uncertainty measures. This labelwise perspective allows uncertainty to be quantified at the individual class level, thereby improving cost-sensitive decision-making and helping understand the sources of uncertainty. Furthermore, it allows to define total, aleatoric and epistemic uncertainty on the basis of non-categorical measures such as variance, going beyond common entropybased measures. In particular, variance-based measures address some of the limitations associated with established methods that have recently been discussed in the literature. We show that our proposed measures adhere to a number of desirable properties. Through empirical evaluation on a variety of benchmark data sets—including applications in the medical domain where accurate uncertainty quantification is crucial—we establish the effectiveness of label-wise uncertainty quantification.

1 INTRODUCTION

Thanks to methods of unprecedented predictive power, machine learning (ML) is becoming more and more ingrained into peoples' lives. It increasingly supports human decision-making processes in fields ranging from healthcare [Lambrou et al., 2010, Senge et al., 2014, Yang et al., 2009, Mobiny et al., 2021] and autonomous driving [Michelmore et al., 2018] to socio-technical systems [Varshney, 2016, Varshney and Alemzadeh, 2017]. The safety requirements of such applications trigger an urgent need to report *uncertainty* alongside model predictions [Hüllermeier and Waegeman, 2021]. Meaningful uncertainty estimates are indispensable for trust in ML-assisted decisions as they signal when a prediction is not confident enough to be relied upon.

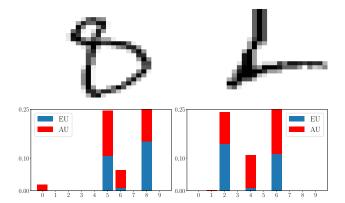


Figure 1: Label-wise *aleatoric* and *epistemic* uncertainties for MNIST instances.

In order to address predictive uncertainty about a query instance x (e.g., an image like in Fig. 1), it is often crucial to identify its source. For one, uncertainty can arise through inherent stochasticity of the data-generating process, omitted variables or measurement errors [Gruber et al., 2023]. As such, aleatoric uncertainty (AU) is a fixed but unknown quantity. In addition, a lack of knowledge about the best way to model the data-generating process induces *epistemic* uncertainty (EU). Under the assumption that the model class is correctly specified, collecting enough information will reduce the EU until it vanishes in the limit of infinite data [Hüllermeier and Waegeman, 2021]. The attribution of uncertainty to its sources can inform decisions in various ways. For instance, it might help practitioners realize that gathering more data will be useless when only AU is present, or guide sequential learning processes like active learning [Shelmanov et al., 2021, Nguyen et al., 2022] and Bayesian optimization [Hoffer et al., 2023, Stanton et al., 2023] by seeking out promising parts of the search space that can be explored to reduce EU while avoiding uninformative areas with high AU.

Quantifying both AU and EU necessitates a meaningful uncertainty *representation*. In supervised learning, we consider

hypotheses in the form of probabilistic classifiers h that map a query instance x to a probability distribution p = h(x)on the label space. This prediction provides an estimate of the ground-truth (conditional) probability $p^*(\cdot | x)$, i.e., p(y) estimates the true probability $p^*(y \mid x)$ of observing class label y as outcome given x. When predicting a single class label in a deterministic way, p will be a Dirac measure. The case of probabilistic classification, which we study in this work, is more informative in the sense that a (posterior) probability is associated with all possible class labels, giving rise to a natural notion of AU around the observed outcome y. However, such probabilistic expressions are point predictions (in the space of probability distributions) derived from a single hypothesis h learned on the training data. Since all other candidates in the hypothesis space are discarded in the process, p cannot, by design, represent EU [Hüllermeier and Waegeman, 2021].

Expressing EU requires a further level of uncertainty representation. A straightforward approach is to impose a *second-order* distribution, effectively assigning a probability to each candidate first-order distribution p, and equate the dispersion of this distribution with EU. Both the classical Bayesian paradigm [Gelman et al., 2013] and evidential deep learning (EDL) methods [Ulmer et al., 2023] follow this idea. As an alternative, methods founded on more general theories of probability, such as imprecise probabilities [Walley, 1991, Augustin et al., 2014], have been considered [Corani et al., 2012].

In recent years, probabilistic classification has increasingly embraced a bi-level distributional approach, with a predominant reliance on Shannon entropy to dissect uncertainty into its aleatoric and epistemic components [e.g., Kendall and Gal, 2017, Smith and Gal, 2018, Charpentier et al., 2022]. In this narrative, the entropy of the categorical output distribution over class labels is associated with the total predictive uncertainty for a query instance x. By a well-known result from information theory [Cover and Thomas, 1999], this quantity decomposes additively into conditional entropy (representing AU) and mutual information (representing EU). While this set of measures may seem concise and intuitive, Wimmer et al. [2023] recently pointed out that it does not fulfill certain properties that one would naturally expect. Whereas these methods solely focus on quantifying uncertainty at a *global* level, we argue that this perspective may not suffice for all decision-making scenarios. To address this gap, we propose an approach centered on label-wise uncertainty quantification. This approach allows for a more nuanced understanding of uncertainty, enabling decisionmakers to evaluate the uncertainty associated with individual class predictions.

By adopting a label-wise perspective, our method facilitates more informed decision-making, especially in contexts where the consequences of incorrect predictions—as in medical scenarios—differ between classes.

This perspective on uncertainty quantification not only preserves the global perspective inherent in traditional approaches, but also enhances it by providing insights at the class level. Moreover, since a label-wise decomposition of uncertainty measures effectively amounts to reducing multinomial to binary classification, our approach is no longer restricted to uncertainty measures for categorical variables, such as entropy. Instead, it is amenable to a much broader class of measures, including variance as arguably the most common statistical measure of dispersion.

Our contributions are as follows:

- We propose a *label-wise* perspective enabling reasoning about uncertainty at the individual class level, aiding decision-making especially in scenarios where the stakes of incorrect predictions vary across classes. To this end, we leverage entropy- and variance-based measures for label-wise uncertainty quantification.
- We showcase that adopting a label-wise perspective retains the *global* perspective at the same time. In this regard, we demonstrate that the proposed measures satisfy a set of desirable properties, enhancing their theoretical appeal. In particular we show that our proposed variance-based measures overcome the drawbacks of the entropy-based approach, recently highlighted in the literature, without sacrificing practical applicability.
- Through empirical evaluation, we validate the efficacy
 of our approach, demonstrating its competitiveness in
 (global) downstream tasks such as prediction with abstention and out-of-distribution detection. Our empirical findings are substantiated across a range of classical
 machine learning benchmarks and extended to the medical domain, where suitable uncertainty quantification
 is indispensable.

Proofs of our theoretical results can be found in Appendix A. For experimental details and supplementary experiments, refer to Appendix B and Appendix C, respectively.

2 QUANTIFYING SECOND-ORDER UNCERTAINTY

In the following, we will be concerned with the supervised classification scenario. We refer to $\mathcal X$ as instance space, and we assume categorical target variables from a finite label space $\mathcal Y=\{y_1,\ldots,y_K\}$, where $K\in\mathbb N_{\geq 2}$. Thus, each instance $\boldsymbol x\in\mathcal X$ is associated with a conditional distribution on the measurable space $(\mathcal Y,2^{\mathcal Y})$, such that $\theta_k:=p(y_k\mid \boldsymbol x)$ is the probability to observe label $y_k\in\mathcal Y$ given $\boldsymbol x\in\mathcal X$. Further, we note that the set of all probability measures on $(\mathcal Y,2^{\mathcal Y})$ can be identified with the (K-1)-simplex $\Delta_K:=\{\boldsymbol\theta=(\theta_1,\ldots,\theta_K)\in[0,1]^K\mid \|\boldsymbol\theta\|_1=1\}$. Consequently, for each $\boldsymbol\theta\in\Delta_K$, an associated degree of aleatoric uncertainty can be calculated.

To effectively represent epistemic uncertainty, it is necessary for the learner to express its uncertainty regarding θ . This can be achieved by a second-order probability distribution over the first-order distributions θ .

As already stated in the introductory section, two popular methods to obtain a second-order (predictive) distribution are Bayesian inference and Evidential Deep Learning. In both approaches, we arrive at a second-order predictor $h_2: \mathcal{X} \longrightarrow \Delta_K^{(2)}$, where $\Delta_K^{(2)}$ denotes the set of all probability measures on $(\Delta_K, \sigma(\Delta_K))$; we call $Q \in \Delta_K^{(2)}$ a second-order distribution. For the sake of simplicity, we omit the conditioning on the query instance x in the notation. Hence, given an instance x, the second-order distribution Q represents our probabilistic knowledge about θ , i.e., $Q(\theta)$ is the probability (density) of $\theta \in \Delta_K$. In the remainder of this paper, we assume that a second-order distribution Q is already provided.

Given an uncertainty representation in terms of a second-order distribution $Q \in \Delta_K^{(2)}$, the subsequent question is how to suitably quantify total, aleatoric and epistemic uncertainty. Prevalent approaches to uncertainty quantification in the literature [Houlsby et al., 2011, Gal, 2016, Depeweg et al., 2018, Smith and Gal, 2018, Mobiny et al., 2021] rely on information-theoretic measures derived from Shannon entropy [Shannon, 1948]. In the following section, we will revisit these commonly accepted entropy-based uncertainty measures and discuss meaningful properties that any uncertainty measure should possess.

2.1 ENTROPY-BASED MEASURES

We begin by revisiting the arguably most common entropy-based approach in machine learning for quantifying predictive uncertainty represented by a second-order distribution Q. This approach leverages (Shannon) entropy and its connection to mutual information and conditional entropy to quantify total, aleatoric, and epistemic uncertainty associated with Q.

Shannon entropy for a (first-order) probability distribution $m{ heta} \in \Delta_K$ is given by

$$H(\boldsymbol{\theta}) := -\sum_{k=1}^{K} \theta_k \log_2 \theta_k. \tag{1}$$

Now, let $Y:\Omega \longrightarrow \mathcal{Y}$ be a (discrete) random variable, and denote by θ_Y its corresponding distribution on the measurable space $(\mathcal{Y},2^{\mathcal{Y}})$. Then, we can analogously define the entropy of the random variable Y by simply replacing θ_k in (1) by the respective distribution of Y. Entropy has established itself as an accepted uncertainty measure due to both appealing theoretical properties it possesses and the intuitive interpretation as a measure of uncertainty. In particular, it measures the uniformity degree of the distribution of a random variable.

Subsequently, following the notation of Wimmer et al. [2023], we assume that $\Theta \sim Q.$ Therefore, $\Theta:\Omega \longrightarrow \Delta_K$ is a random first-order distribution, which is distributed according to a second-order distribution Q, and consequently taking values $\Theta(\omega) = \pmb{\theta}$ in the (K-1)-simplex $\Delta_K.$

Given a second-order distribution Q, we can consider its expectation given by

$$\bar{\boldsymbol{\theta}} := \mathbb{E}_Q[\Theta] = \int_{\Delta_K} \boldsymbol{\theta} \, dQ(\boldsymbol{\theta}),$$
 (2)

which yields a probability distribution $\bar{\theta}$ on $(\mathcal{Y}, 2^{\mathcal{Y}})$. This measure corresponds to the distribution of Y when we view it as generated from first sampling $\Theta \sim Q$ and then Y according to Θ . Then, it is natural to define the measure of total uncertainty (TU) as the entropy (1) of $\bar{\theta}$:

$$TU(Q) := H\left(\mathbb{E}_Q[\Theta]\right). \tag{3}$$

Similarly, aleatoric uncertainty (AU) can be defined in terms of *conditional entropy* $H(Y|\Theta)$:

$$AU(Q) := \mathbb{E}_Q[H(Y|\Theta)] = \int_{\Delta_K} H(\boldsymbol{\theta}) dQ(\boldsymbol{\theta}).$$
 (4)

By fixing a first-order distribution $\theta \in \Delta_K$, all EU is essentially removed and only AU remains. However, as θ is not precisely known, we take the expectation with respect to the second-order distribution. The measure of epistemic uncertainty is particularly inspired by the widely known additive decomposition of entropy into conditional entropy and *mutual information* (see also Section 2.4 in Cover and Thomas [1999]). This is expressed as follows:

$$\underbrace{\mathbf{H}(Y)}_{\text{entropy}} = \underbrace{\mathbf{H}(Y \mid \Theta)}_{\text{conditional entropy}} + \underbrace{\mathbf{I}(Y, \Theta)}_{\text{mutual information}}$$
(5)

Rearranging (5) for mutual information yields a measure of epistemic uncertainty

$$EU(Q) := I(Y, \Theta) = H(Y) - H(Y \mid \Theta)$$
(6)

where $D_{KL}(\cdot \| \cdot)$ denotes the Kullback-Leibler (KL) divergence [Kullback and Leibler, 1951]. While entropy, mutual information, and conditional entropy provide meaningful interpretations for quantifying uncertainties within first-order predictive distributions, the suitability of these entropy-based measures for second-order quantification has been challenged by Wimmer et al. [2023]. This criticism was substantiated on the basis of a set of desirable properties, which will be discussed in detail next.

2.2 DESIRABLE PROPERTIES

In this section we discuss desirable properties that any suitable uncertainty measure should fulfill. In the (uncertainty)

literature it is standard practice to establish measures based on a set of axioms [Pal et al., 1993, Bronevich and Klir, 2008]. Such an axiomatic approach was also adopted in the recent machine learning literature [Hüllermeier et al., 2022, Sale et al., 2023]. To this end, we revisit the axioms outlined by Wimmer et al. [2023], while also taking into account recently proposed properties that further refine the understanding of what constitutes a suitable measure of second-order uncertainty [Sale et al., 2023]. Before discussing the proposed axioms, we first provide some mathematical preliminaries.

Definition 2.1. Let $\Theta \sim Q$, $\Theta' \sim Q'$ be two random vectors, where $Q, Q' \in \Delta_K^{(2)}$. Denote by $\sigma(\Theta)$ the σ -algebra generated by the random vector Θ . Then we call Q'

- (i) a mean-preserving spread of Q, iff $\Theta' \stackrel{d}{=} \Theta + Z$, for some random variable Z with $\mathbb{E}[Z \mid \sigma(\Theta)] = 0$ almost surely (a.s.) and $\max_k Var(Z_k) > 0$;
- (ii) a spread-preserving location shift of Q, iff $\Theta' \stackrel{d}{=} \Theta + z$, where $z \neq 0$ is a constant;
- (iii) a spread-preserving center-shift of Q, iff it is a spread-preserving location shift with $\mathbb{E}[\Theta'] = \lambda \mathbb{E}[\Theta] + (1 \lambda)(1/K, \dots, 1/K)^{\top}$ for some $\lambda \in (0, 1)$.

Note that for definitions (ii) and (iii) it should be guaranteed that the shifted probability measure Q' remains valid within its support.

Now, let TU, AU, and EU denote, respectively, measures $\Delta_K^{(2)} \to \mathbb{R}_{\geq 0}$ of total, aleatoric, and epistemic uncertainty associated with a second-order uncertainty representation $Q \in \Delta_K^{(2)}$. Wimmer et al. [2023] propose that any uncertainty measure should fulfill (at least) the following set of axioms:

- A0 TU, AU, and EU are non-negative.
- A1 EU(Q) = 0, if and only if $Q = \delta_{\theta}$, where δ_{θ} denotes the Dirac measure on some $\theta \in \Delta_K$.
- A2 EU and TU are maximal for Q being the uniform distribution on Δ_K .
- A3 If Q' is a mean-preserving spread of Q, then $\mathrm{EU}(Q') \geq \mathrm{EU}(Q)$ (weak version) or $\mathrm{EU}(Q') > \mathrm{EU}(Q)$ (strict version), the same holds for TU.
- A4 If Q' is a spread-preserving center-shift of Q, then $AU(Q') \ge AU(Q)$ (weak version) or AU(Q') > AU(Q) (strict version), the same holds for TU.
- A5 If Q' is a spread-preserving location shift of Q, then EU(Q') = EU(Q).

Axiom A0 is an obvious requirement, ensuring that such measures reflect a degree of uncertainty without implying the absence of information or negative uncertainty, which would be conceptually unsound. Axiom A1 addresses the behavior of EU in the context of Dirac measures, where a Dirac measure δ_{θ} represents a scenario of complete certainty about $\theta \in \Delta_K$. The vanishing of EU in this context aligns with the intuitive understanding that epistemic uncertainty should be zero when there is absolute certainty about the true underlying model. Further, Axiom A2 considers the condition under which EU and TU attain their maximal values, specifically when Q is the uniform distribution on Δ_K . This reflects situations of maximum uncertainty or ignorance, where the lack of knowledge about any specific outcome $\theta \in \Delta_K$ leads to the highest level of uncertainty. As we will discuss later, this axiom is not without controversy, particularly in the fields of statistics and decision theory. Axiom A3 encapsulates the idea that spreading a distribution while preserving its mean should not reduce, and might increase, the epistemic (and thus, total) uncertainty. It underscores the notion that increased dispersion (while maintaining the mean) is associated with higher uncertainty, a concept that is central in statistics. Conversely, leaving the dispersion constant but shifting the distribution closer to the barycenter of the simplex, thereby expressing a belief about θ that is closer to uniform, should be reflected by an increase in AU (Axiom A4). Lastly, Axiom A5 asserts that a spread-preserving location shift, which alters the distribution's location without affecting its spread, should leave the epistemic uncertainty unchanged. This property highlights the distinct nature of epistemic uncertainty, which is sensible to the spread of the distribution rather than its location [Hüllermeier et al., 2022].

Taking into consideration recently proposed criteria for measures of second-order uncertainty [Sale et al., 2023], we expand the existing set of Axioms A0–A5 by introducing two additional properties. For the set of all mixtures of second-order Dirac measures on first-order Dirac measures we write

$$\Delta_{\delta_m} = \left\{ \delta_m \in \Delta_K^{(2)} \, : \, \delta_m = \sum_{y \in \mathcal{Y}} \lambda_y \cdot \delta_{\delta_y}, \, \sum_{y \in \mathcal{Y}} \lambda_y = 1 \right\},$$

where δ_{δ_y} denotes the second-order Dirac measure on $\delta_y \in \Delta_K$ for $y \in \mathcal{Y}$. Each element in this set should arguably have no aleatoric uncertainty, such that we postulate the following Axiom A6.

A6 AU(
$$\delta_m$$
) = 0 holds for any $\delta_m \in \Delta_{\delta_m}$.

Now, let \mathcal{Y}_1 and \mathcal{Y}_2 be partitions of \mathcal{Y} and $Q \in \Delta_K^{(2)}$; further denote by $Q_{|\mathcal{Y}_i}$ the corresponding marginalized distribution for $i \in \{1, 2\}$.

A7
$$\mathrm{TU}_{\mathcal{Y}}(Q) \leq \mathrm{TU}_{\mathcal{Y}_1}(Q_{\mid \mathcal{Y}_1}) + \mathrm{TU}_{\mathcal{Y}_2}(Q_{\mid \mathcal{Y}_2})$$
, and the same holds for AU and EU.

Axiom A7 guarantees that the total uncertainty of a secondorder distribution is bounded by the sum of total uncertainties of its corresponding marginalizations.

3 LABEL-WISE UNCERTAINTY QUANTIFICATION

In this section, we propose to measure uncertainty in a labelwise manner, and to obtain the overall uncertainty associated with a prediction by aggregating the uncertainties on the individual labels. This approach allows us to adopt a *label-wise* perspective while retaining the *global* one at the same time.

Let us repeat that the label-wise perspective is particularly useful in settings where decisions following the prediction of different labels are associated with unequal costs. For instance, when predicting the sub-type of a certain medical condition, with costly treatment administered at occurrence of one of the sub-types, the marginal uncertainty about this category might be of particular interest. We present some experimental results on medical images in Section 4.1. The global view, on the other side, is crucial in scenarios where understanding the overall uncertainty is key to making informed decisions. For instance, TU serves as an indicator for the overall reliability of the model. Meanwhile, AU and EU distinguish between the uncertainty arising from the data's inherent variability and that stemming from the model's knowledge limitations, respectively.

We denote by $\boldsymbol{Y}:\Omega\longrightarrow\{0,1\}^K$ the K-dimensional random vector indicating the presence or absence of a particular label $y_k\in\mathcal{Y}$ for $k\in\{1,\ldots,K\}$. Further, define $\Theta_k:=P(Y_k=1)$ and assume that the random vector $\boldsymbol{\Theta}=(\Theta_1,\ldots,\Theta_K)$ is distributed according to a second-order distribution $Q\in\Delta_K^{(2)}$, i.e., $\boldsymbol{\Theta}\sim Q$. Moreover, let Q_k be the marginal distribution of the random variable Θ_k , such that $\Theta_k\sim Q_k$, and denote its expectation by $\bar{\theta}_k=\mathbb{E}[\Theta_k]$.

Our general approach to label-wise uncertainty quantification adheres to the following template: First, we define local measures of total, aleatoric, and epistemic uncertainty per label: $\mathrm{TU}(Q_k)$, $\mathrm{AU}(Q_k)$, $\mathrm{EU}(Q_k)$ for $k \in \{1,\ldots,K\}$. One way to define these measures in a meaningful way is to adopt a loss-based perspective: Consider a learner making probabilistic predictions $\hat{\theta}$ for a (binary) outcome Y_k , which are penalized with a loss $\phi(\hat{\theta},Y_k)$. If Y_k is distributed according to θ_k , then the expected loss is given by

$$\phi(\hat{\theta}, \theta_k) := \mathbb{E}_{Y_k \sim \theta_k} \, \phi(\hat{\theta}, Y_k) \,. \tag{7}$$

In our case, θ_k itself is presumably distributed according to the second-order distribution Q_k , so the prediction $\hat{\theta}$ induces the expected loss

$$\mathbb{E}_{\theta_k \sim Q_k} \, \phi(\hat{\theta}, \theta_k) = \mathbb{E}_{\theta_k \sim Q_k} \, \mathbb{E}_{Y_k \sim \theta_k} \, \phi(\hat{\theta}, Y_k) \,. \tag{8}$$

Broadly speaking, the idea is as follows: If the expected loss (8) can be kept small, by virtue of an appropriate prediction $\hat{\theta}$, then this signifies a situation of low (total) uncertainty. Otherwise, if this is not possible, then the uncertainty is high. More specifically, we suggest the following definitions for the three types of uncertainty:

• Total uncertainty is the minimum of (8), i.e., the expected loss of the risk-minimizing prediction $\hat{\theta}$ given knowledge of the second-order distribution Q_k :

$$TU(Q_k) := \min_{\hat{\theta}} \mathbb{E}_{\theta_k \sim Q_k} \, \phi(\hat{\theta}, \theta_k) \tag{9}$$

• Aleatoric uncertainty is the expected loss of the risk-minimizing prediction $\hat{\theta}$ given knowledge about the true θ_k (sampled from Q_k).

$$AU(Q_k) := \mathbb{E}_{\theta_k \sim Q_k} \min_{\hat{\theta}} \phi(\hat{\theta}, \theta_k)$$
 (10)

 Epistemic uncertainty is the difference between these two, i.e., the extra loss that is caused by the lack of knowledge about the true θ_k:

$$EU(Q_k) := TU(Q_k) - AU(Q_k) \tag{11}$$

Then, based on the local measures, we define corresponding *global* uncertainty measures by summing over all label-wise uncertainties:

$$TU(Q) := \sum_{k=1}^{K} TU(Q_k)$$
 (12)

$$AU(Q) := \sum_{k=1}^{K} AU(Q_k)$$
 (13)

$$EU(Q) := \sum_{k=1}^{K} EU(Q_k)$$
 (14)

As mentioned, one advantage of the label-wise decomposition, which goes hand in hand with a binarization of the problem (the Y_k are binary outcomes), is that it broadens the scope of measures that can be applied. Our approach as outlined above is "parameterized" by the loss function ϕ . Natural candidates for this loss are (strictly) proper scoring rules [Gneiting and Raftery, 2005], which have the meaningful property that the risk-minimizer $\hat{\theta}$ in (7) coincides with θ_k itself; therefore, total and aleatoric uncertainty become, respectively,

$$TU(Q_k) = \phi(\bar{\theta}_k, \bar{\theta}_k) = \phi(\mathbb{E}[\Theta_k], \mathbb{E}[\Theta_k])$$
 (15)

$$AU(Q_k) = \mathbb{E}_{\theta_k \sim Q_k} \, \phi(\theta_k, \theta_k) \tag{16}$$

In the following, we propose two concrete instantiations: The log-loss $\phi(\hat{\theta},Y) = -(Y\log(\hat{\theta}) + (1-Y)\log(1-\hat{\theta}))$, which leads to entropy as (total) uncertainty, and the squared-error loss $\phi(\hat{\theta},Y) = (\hat{\theta}-Y)^2$, which leads to variance as uncertainty measure.

We note that variance is an example of a measure that can be applied to the binary case but not to the categorical case in general. However, our label-wise approach addresses this issue, enabling the effective use of variance-based uncertainty measures for classification purposes.

3.1 ENTROPY-BASED MEASURES

In complete analogy to global entropy-based measures (3), (4), and (5) we can define the corresponding label-wise counterparts for all $k \in \{1, ..., K\}$:

- Label-wise **total uncertainty** (15) is given by $H(\bar{\theta}_k) = H(\mathbb{E}[\Theta_k])$
- Label-wise **aleatoric uncertainty** (16) is captured by expected conditional entropy $\mathbb{E}[H(Y_k \mid \Theta_k)]$.
- Label-wise **epistemic uncertainty** is quantified by the expected KL-divergence $\mathbb{E}[D_{KL}(\Theta_k || \bar{\theta}_k)]$.

The corresponding global measures (12–14) are then given as follows:

$$\mathrm{TU}(Q) \coloneqq \sum_{k=1}^{K} \mathrm{H}(\mathbb{E}[\Theta_k]) \tag{17}$$

$$AU(Q) := \sum_{k=1}^{K} \mathbb{E}[H(Y_k \mid \Theta_k)]$$
 (18)

$$EU(Q) := \sum_{k=1}^{K} \mathbb{E}[D_{KL}(\Theta_k || \bar{\theta}_k)], \tag{19}$$

In the following we demonstrate which of the properties discussed in 2.2 are fulfilled by the entropy-based measures constructed in a label-wise manner.

Theorem 3.1. Entropy-based measures (17), (18), and (19) satisfy Axioms A0, A1, A2 (only for TU), A3 (strict version), A4 (strict version), A6, and A7.

3.2 VARIANCE-BASED MEASURES

Here, we leverage the *law of total variance*: for any random variable $X \in L^2(\Omega, \mathcal{A}, P)$ and sub- σ -algebra $\mathcal{F} \subseteq \mathcal{A}$,

$$\operatorname{Var}(X) = \mathbb{E}[\underbrace{\mathbb{E}[(X - \mathbb{E}[X \mid \mathcal{F}])^2 \mid \mathcal{F}]}_{=:\operatorname{Var}(X \mid \mathcal{F})}] + \operatorname{Var}(\mathbb{E}[X \mid \mathcal{F}]).$$

Then, observing that $\sigma(\Theta_k) \subseteq \mathcal{F}$ for any $k \in \{1, \dots, K\}$, we get

$$\begin{aligned} \operatorname{Var}(Y_k) &= \mathbb{E}[\operatorname{Var}(Y_k \mid \sigma(\Theta_k))] + \operatorname{Var}(\mathbb{E}[Y_k \mid \sigma(\Theta_k)]) \\ &= \mathbb{E}[\Theta_k \cdot (1 - \Theta_k)] + \operatorname{Var}(\Theta_k). \end{aligned}$$

This equality suggests an alternative definition of total uncertainty and its (additive) decomposition into an aleatoric and an epistemic part:

• Label-wise **total uncertainty** is given by $Var(Y_k)$ and is obtained as an instantiation of (15) with ϕ the squared-error loss.

- Label-wise aleatoric uncertainty (16) is captured by
 \(\mathbb{E}[\Omega_k \cdot (1 \Omega_k)] \), capturing the inherent randomness in
 the outcome of each Y_k. Just like conditional entropy,
 it can be seen as the (expected) "conditional variance"
 of Y_k and corresponds to the expected squared-error
 loss provided the true value of Θ_k is given.
- Label-wise epistemic uncertainty is quantified by Var(Θ_k). Just like mutual information corresponds to the expected reduction in log-loss achieved by the knowledge of Θ_k, Var(Θ_k) is the expected reduction of squared-error loss.

Summing over all label-wise uncertainties yields global measures of total, aleatoric and epistemic uncertainty:

$$TU(Q) := \sum_{k=1}^{K} Var(Y_k)$$
 (20)

$$AU(Q) := \sum_{k=1}^{K} \mathbb{E}[\Theta_k(1 - \Theta_k)]$$
 (21)

$$EU(Q) := \sum_{k=1}^{K} Var(\Theta_k). \tag{22}$$

Finally we demonstrate that variance-based measures (20), (21), and (22) satisfy a number of desirable properties, discussed in depth in Section 2.2.

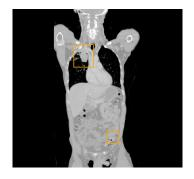
Theorem 3.2. Variance-based measures (20), (21), and (22) satisfy Axioms A0, A1, A2 (only for TU), A3 (strict version), A4 (strict version) and A5–A7.

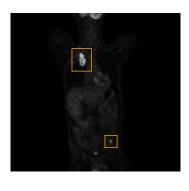
Let us highlight that, while entropy-based measures do not fulfill property A5 (as previously pointed out by Wimmer et al. [2023]), this property is now met by the variance-based measures.

4 EXPERIMENTS

In this experimental section, our aim is twofold. Firstly, we empirically illustrate the practical efficacy of the *label-wise* uncertainty quantification approach, as motivated in the preceding sections. This is achieved through experiments conducted on medical data sets, where accurate uncertainty quantification is deemed particularly critical. Our results not only reinforce the theoretical underpinnings discussed earlier but also highlight the importance of reliable uncertainty quantification in high-stakes medical applications.

Secondly, additional experiments on common benchmark data sets are designed to illustrate that adopting a label-wise perspective does not come at the expense of a *global* viewpoint. Due to the fundamental lack of a ground truth in studying uncertainty (as opposed to predictive performance where ground-truth labels are usually available), it is challenging to assess the quality of the uncertainty estimates.





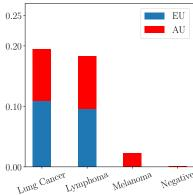


Figure 2: Coronal 2D image from a patient with a malignant lesion identified as lung cancer. Left: CT, middle: PET with segmentation by medical experts (orange boxes), right: corresponding *aleatoric* and *epistemic* uncertainties.

As such, we study the (global) effectiveness of the proposed measures in two different tasks: prediction with abstention and out-of-distribution (OoD) detection.

Details on model architecture and training setup as well as additional experiments can be found in Appendix B and Appendix C, respectively. The code is available in a public repository¹.

4.1 LABEL-WISE UNCERTAINTIES

For the evaluation in the medical domain, we use a data set of Positron Emission Tomography/Computed Tomography (PET/CT) images which comprises 501 whole-body scans from patients with malignant lymphoma, melanoma, and lung cancer, as well as 513 scans from individuals without malignant lesions (negative controls) [Gatidis et al., 2022]. Each scan is annotated with a tumor segmentation performed by a medical expert. We extract from each 3D CT and PET volume multiple 2D images which are used to train a deep neural network ensemble and evaluate the label-wise uncertainty quantification.

Figure 2 depicts a qualitative example of a 2D PET/CT image from the data set with the corresponding label-wise uncertainties from our evaluation. We observe low aleatoric uncertainty and negligible epistemic uncertainty for the melanoma class. This implies that the approximation of the aleatoric uncertainty is reliable. On the contrary, the classes lung cancer and lymphoma are associated with high aleatoric and high epistemic uncertainty implying that the prediction with respect to these classes may not be accurate. This observation is plausible from a medical perspective as we observe multiple tumors in the image which are not limited to the lung area and therefore might indicate a different tumor class as well. In this instance, we could request a medical expert to annotate additional data for the classes lung

cancer and lymphoma, thereby diminishing the epistemic uncertainty associated with these classes. Here, a global measure of uncertainty would only give epistemic uncertainty with respect to all classes, meaning a doctor would have to annotate data for all classes.

Having a more detailed understanding of the label-wise uncertainties is crucial for the decision making in medical applications supporting a given diagnosis. Moreover, it focuses future examination on the relevant classes and saves valuable examination time and costs.

In Appendix C.1, we provide further examples of images with the highest total, aleatoric, and epistemic uncertainty.

4.2 ACCURACY-REJECTION CURVES

We generate Accuracy-Rejection Curves (ARCs) by rejecting the predictions for instances on which the predictor is most uncertain and computing the accuracy on the remaining subset [Hühn and Hüllermeier, 2009]. Given a good uncertainty quantification method, the accuracy should monotonically increase with the percentage of rejected instances, because it misclassifies instances with low uncertainty less often than instances with high uncertainty.

To approximate the second-order distribution, we train an ensemble of five neural networks on the CIFAR10 data set [Krizhevsky et al., 2009]. We compare the proposed label-wise entropy and variance-based uncertainty measures to the entropy-based baseline (cf. Section 2.1) as used in the Bayesian setting. Figure 3 shows the accuracy-rejection curves for the CIFAR10 data set. The accuracies are reported as the mean over five independent runs and the standard deviation is depicted by the shaded area.

The ARCs for all uncertainty measures closely align with the entropy-based baseline and exhibit similar qualitative behaviors. This highlights the effectiveness of the global measure derived from the local (label-wise) measures.

¹https://anonymous.4open.science/r/
uq-label-07B3 (will be made public upon publication)

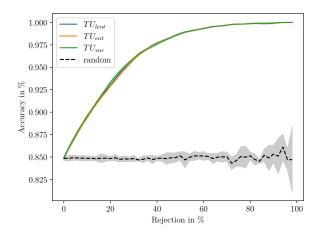


Figure 3: Accuracy-rejection curves generated on the CI-FAR10 data set. We compare entropy (TU_{ent}), label-wise constructed entropy (TU_{lent}), and the variance-based (TU_{var}) measure of total uncertainty.

In this regard, let us note that our goal is *not* to demonstrate that label-wise constructed measures always perform better than their entropy equivalents. Instead, we show that they fulfill many desirable properties and are highly competitive in downstream task applications.

In particular, this is a very relevant use-case in medical scenarios as it implies that a high classification accuracy can be reached by rejecting a portion of the data. In a practical setting, this could mean that for some portion of the data, a medical expert has to examine the images, while on the remaining data, a machine learning model can make predictions with high accuracy.

Further experiments using medical and machine learning data sets can be found in Appendix C.

4.3 OUT-OF-DISTRIBUTION DETECTION

Another way to assess and compare measures of uncertainty is to conduct out-of-distribution (OoD) experiments. We train a model on an in-distribution (ID) data set, and compute uncertainty values on instances of the ID test set. Subsequently, the model is exposed to data from an out-of-distribution (OoD) data set, and we similarly assess the uncertainty for these new instances. The model, which has not previously encountered the OoD data, is expected to exhibit increased epistemic uncertainty for these instances. The ability to distinguish between ID and OoD data is an important requirement for a reliable machine learning model, because accurate predictions cannot be guaranteed on OoD data.

Our approach involves training an ensemble of five neural networks on the FashionMNIST data set (ID), using MNIST [LeCun et al., 1998] and KMNIST [Clanuwat et al., 2018] as our chosen OoD data sets. To determine the effective-

Table 1: OoD detection performance. AUROC and standard deviation over five runs are reported. EU_{ent} denotes mutual information, EU_{var} the variance-based measure, and EU_{lent} label-wise entropy. Best performance is in **bold**.

	FashionMNIST		CIFAR10	
Methods	MNIST	KMNIST	SVHN	CIFAR10.2
EU _{var}	$.882 \pm 0.18$	$.959 \pm .005$	$\textbf{.761} \pm \textbf{.022}$	$.999 \pm .001$
EU_{lent}	$.894\pm.017$	$.967\pm.004$	$.745\pm.027$	$\textbf{1.00} \pm \textbf{.001}$
EU_{ent}	$\textbf{.895} \pm \textbf{.017}$	$\textbf{.969} \pm \textbf{.004}$	$.760\pm.026$	$.998 \pm .002$

ness in distinguishing between ID and OoD instances using total uncertainty, we calculate the AUROC and compute its mean and standard deviation across five independent runs. Similarly, we conduct OoD experiments for CIFAR10 (ID) with SVHN [Netzer et al., 2011] and CIFAR10.2 [Lu et al., 2020] as OoD data sets.

Table 1 shows the results for the networks trained on FashionMNIST or CIFAR10. Overall, the measures compared perform well. In particular, the label-wise measures and the entropy-based measure perform similarly, again emphasising that using the label-wise measures in a global way does not sacrifice performance.

5 CONCLUDING REMARKS

We introduced a novel approach to quantifying uncertainty in classification tasks, emphasizing a label-wise perspective that allows for reasoning about uncertainty at the level of individual classes. This can be beneficial for decision-making in situations where incorrect predictions have different consequences for different classes, and for deciding about the right course of action to reduce uncertainty. Addressing criticisms in the recent literature and problems of the commonly used information-theoretic (entropy-based) measures, we showed that our measures satisfy many desirable properties. We also presented empirical results highlighting the practical usefulness of these measures. Overall, we hope that this work is a step towards a more interpretable representation of uncertainty that will be beneficial for safety-critical applications.

Our approach to decomposing uncertainty in a label-wise manner is in direct correspondence with the one-vs-rest decomposition of a multinomial into several binary classification problems. An interesting idea for future work, therefore, is the use of other decomposition techniques. In any case, thanks to the binarization, our approach is amenable to a very broad class of uncertainty measures. Concretely, we presented a framework that is parameterized by a loss function (proper scoring rule) ϕ . As another direction of future work, we plan to elaborate more deeply on the appropriate choice of this loss, and the effect it has on uncertainty quantification.

References

- Thomas Augustin, Frank PA Coolen, Gert De Cooman, and Matthias CM Troffaes. *Introduction to Imprecise Probabilities*. John Wiley & Sons, 2014.
- Andrey Bronevich and George J Klir. Axioms for Uncertainty Measures on Belief Functions and Credal Sets. In *Annual Meeting of the North American Fuzzy Information Processing Society (NAFIPS)*, pages 1–6. IEEE, 2008.
- Bertrand Charpentier, Oliver Borchert, Daniel Zugner, Simon Geisler, and Stephan Günnemann. Natural Posterior Network: Deep Bayesian Predictive Uncertainty for Exponential Family Distributions. In *Proc. ICLR*, 10th International Conference on Learning Representations, 2022.
- Tarin Clanuwat, Mikel Bober-Irizar, Asanobu Kitamoto, Alex Lamb, Kazuaki Yamamoto, and David Ha. Deep Learning for Classical Japanese Literature. In Proc. NeurIPS, 32nd Advances in Neural Information Processing Systems, 2018.
- Giorgio Corani, Alessandro Antonucci, and Marco Zaffalon. Bayesian Networks with Imprecise Probabilities: Theory and Application to Classification. *Data Mining: Foundations and Intelligent Paradigms: Volume 1: Clustering, Association and Classification*, pages 49–93, 2012.
- TM Cover and Joy A Thomas. *Elements of Information Theory*. John Wiley & Sons, 1999.
- Stefan Depeweg, Jose-Miguel Hernandez-Lobato, Finale Doshi-Velez, and Steffen Udluft. Decomposition of Uncertainty in Bayesian Deep Learning for Efficient and Risk-Sensitive Learning. In *Proc. ICML*, *35th International Conference on Machine Learning*, pages 1184–1193. PMLR, 2018.
- Yarin Gal. *Uncertainty in Deep Learning*. PhD thesis, University of Cambridge, 2016.
- Sergios Gatidis, Tobias Hepp, Marcel Früh, Christian La Fougère, Konstantin Nikolaou, Christina Pfannenberg, Bernhard Schölkopf, Thomas Küstner, Clemens Cyran, and Daniel Rubin. A Whole-Body FDG-PET/CT Dataset with Manually Annotated Tumor Lesions. *Scientific Data*, 9(1):601, 2022.
- Andrew Gelman, John B Carlin, Hal S Stern, David B Dunson, Aki Vehtari, and Donald B Rubin. *Bayesian Data Analysis*. CRC Press, 2013.
- Tilmann Gneiting and Adrian E. Raftery. Strictly Proper Scoring Rules, Prediction, and Estimation. Technical Report 463R, Department of Statistics, University of Washington, 2005.

- Cornelia Gruber, Patrick Oliver Schenk, Malte Schierholz, Frauke Kreuter, and Göran Kauermann. Sources of Uncertainty in Machine Learning A Statistician's View. *arXiv preprint arXiv:2305.16703*, 2023.
- Kaiming He, Xiangyu Zhang, Shaoqing Ren, and Jian Sun. Deep Residual Learning for Image Recognition. In 2016 IEEE Conference on Computer Vision and Pattern Recognition, CVPR 2016, Las Vegas, NV, USA, June 27-30, 2016, pages 770–778. IEEE Computer Society, 2016.
- Johannes G. Hoffer, Sascha Ranftl, and Bernhard C. Geiger. Robust Bayesian Target Value Optimization. *Computers & Industrial Engineering*, 180:109279, 2023.
- Neil Houlsby, Ferenc Huszár, Zoubin Ghahramani, and Máté Lengyel. Bayesian Active Learning for Classification and Preference Learning. *arXiv preprint arXiv:1112.5745*, 2011.
- Jens C. Hühn and Eyke Hüllermeier. FR3: A Fuzzy Rule Learner for Inducing Reliable Classifiers. *IEEE Trans. Fuzzy Syst.*, 17(1):138–149, 2009.
- Eyke Hüllermeier and Willem Waegeman. Aleatoric and Epistemic Uncertainty in Machine Learning: An Introduction to Concepts and Methods. *Machine Learning*, 110(3):457–506, 2021.
- Eyke Hüllermeier, Sébastien Destercke, and Mohammad Hossein Shaker. Quantification of Credal Uncertainty in Machine Learning: A Critical Analysis and Empirical Comparison. In *Uncertainty in Artificial Intelligence*, pages 548–557. PMLR, 2022.
- Alex Kendall and Yarin Gal. What Uncertainties do we Need in Bayesian Deep Learning for Computer Vision? In *Proc. NeurIPS*, *30th Advances in Neural Information Processing Systems*, volume 30, pages 5574–5584, 2017.
- Diederik P. Kingma and Jimmy Ba. Adam: A Method for Stochastic Optimization. In *Proc. ICLR*, *3rd International Conference on Learning Representations*, 2015.
- Alex Krizhevsky, Geoffrey Hinton, et al. Learning Multiple Layers of Features from Tiny Images, 2009.
- Solomon Kullback and Richard A Leibler. On Information and Sufficiency. *The Annals of Mathematical Statistics*, 22(1):79–86, 1951.
- Antonis Lambrou, Harris Papadopoulos, and Alex Gammerman. Reliable Confidence Measures for Medical Diagnosis with Evolutionary Algorithms. *IEEE Transactions on Information Technology in Biomedicine*, 15(1):93–99, 2010.
- Yann LeCun, Léon Bottou, Yoshua Bengio, and Patrick Haffner. Gradient-Based Learning Applied to Document Recognition. *Proc. IEEE*, 86(11):2278–2324, 1998.

- Shangyun Lu, Bradley Nott, Aaron Olson, Alberto Todeschini, Hossein Vahabi, Yair Carmon, and Ludwig Schmidt. Harder or Different? A Closer Look at Distribution Shift in Dataset Reproduction. In ICML Workshop on Uncertainty and Robustness in Deep Learning, 2020.
- Rhiannon Michelmore, Marta Kwiatkowska, and Yarin Gal. Evaluating Uncertainty Quantification in End-to-End Autonomous Driving Control, 2018.
- Aryan Mobiny, Pengyu Yuan, Supratik K. Moulik, Naveen Garg, Carol C. Wu, and Hien Van Nguyen. DropConnect Is Effective in Modeling Uncertainty of Bayesian Deep Networks. *Scientific Reports*, 11:5458, 2021.
- Yuval Netzer, Tao Wang, Adam Coates, Alessandro Bissacco, Bo Wu, and Andrew Y Ng. Reading Digits in Natural Images with Unsupervised Feature Learning. In NIPS Workshop on Deep Learning and Unsupervised Feature Learning, 2011.
- Vu-Linh Nguyen, Mohammad Hossein Shaker, and Eyke Hüllermeier. How to Measure Uncertainty in Uncertainty Sampling for Active Learning. *Machine Learning*, 111 (1):89–122, 2022.
- Nikhil R Pal, James C Bezdek, and Rohan Hemasinha. Uncertainty Measures for Evidential Reasoning II: A New Measure of Total Uncertainty. *International Journal of Approximate Reasoning*, 8(1):1–16, 1993.
- Adam Paszke, Sam Gross, Francisco Massa, Adam Lerer, James Bradbury, Gregory Chanan, Trevor Killeen, Zeming Lin, Natalia Gimelshein, Luca Antiga, Alban Desmaison, Andreas Köpf, Edward Z. Yang, Zachary DeVito, Martin Raison, Alykhan Tejani, Sasank Chilamkurthy, Benoit Steiner, Lu Fang, Junjie Bai, and Soumith Chintala. Pytorch: An imperative style, high-performance deep learning library. In Hanna M. Wallach, Hugo Larochelle, Alina Beygelzimer, Florence d'Alché-Buc, Emily B. Fox, and Roman Garnett, editors, *Proc. NeurIPS, 32th Conference on Advances in Neural Information Processing Systems*, pages 8024–8035, 2019.
- Yusuf Sale, Viktor Bengs, Michele Caprio, and Eyke Hüllermeier. Second-Order Uncertainty Quantification: A Distance-Based Approach. *arXiv preprint arXiv:2312.00995*, 2023.
- Robin Senge, Stefan Bösner, Krzysztof Dembczyński, Jörg Haasenritter, Oliver Hirsch, Norbert Donner-Banzhoff, and Eyke Hüllermeier. Reliable Classification: Learning Classifiers That Distinguish Aleatoric and Epistemic Uncertainty. *Information Sciences*, 255:16–29, 2014.
- Claude Elwood Shannon. A Mathematical Theory of Communication. *The Bell System Technical Journal*, 27(3): 379–423, 1948.

- Artem Shelmanov, Dmitri Puzyrev, Lyubov Kupriyanova, Denis Belyakov, Daniil Larionov, Nikita Khromov, Olga Kozlova, Ekaterina Artemova, Dmitry V. Dylov, and Alexander Panchenko. Active Learning for Sequence Tagging with Deep Pre-trained Models and Bayesian Uncertainty Estimates. In *Proc. of the 16th Conference of the EACL*, pages 1698–1712. Association for Computational Linguistics, 2021.
- Lewis Smith and Yarin Gal. Understanding Measures of Uncertainty for Adversarial Example Detection. In *Proc. UAI, 34th Conference on Uncertainty in Artificial Intelligence*, pages 560–569, 2018.
- Samuel Stanton, Wesley Maddox, and Andrew Gordon Wilson. Bayesian Optimization with Conformal Prediction Sets. In *International Conference on Artificial Intelligence and Statistics*, pages 959–986. PMLR, 2023.
- Dennis Ulmer, Christian Hardmeier, and Jes Frellsen. Prior and Posterior Networks: A Survey on Evidential Deep Learning Methods For Uncertainty Estimation. *Transaction of Machine Learning Research*, 2023.
- Kush R. Varshney. Engineering Safety in Machine Learning. In 2016 Information Theory and Applications Workshop (ITA), pages 1–5. IEEE, 2016.
- Kush R. Varshney and Homa Alemzadeh. On the Safety of Machine Learning: Cyber-Physical Systems, Decision Sciences, and Data Products. *Big Data*, 5(3):246–255, 2017.
- Peter Walley. *Statistical Reasoning with Imprecise Probabilities*. Chapman & Hall, 1991.
- Lisa Wimmer, Yusuf Sale, Paul Hofman, Bernd Bischl, and Eyke Hüllermeier. Quantifying Aleatoric and Epistemic Uncertainty in Machine Learning: Are Conditional Entropy and Mutual Information Appropriate Measures? In *Proc. UAI, 39th Conference on Uncertainty in Artificial Intelligence*, pages 2282–2292. PMLR, 2023.
- Fan Yang, Hua-Zhen Wang, Hong Mi, Cheng-De Lin, and Wei-Wen Cai. Using Random Forest for Reliable Classification and Cost-Sensitive Learning for Medical Diagnosis. *BMC Bioinformatics*, 10(1):1–14, 2009.

Label-wise Aleatoric and Epistemic Uncertainty Quantification (Supplementary Material)

A PROOFS

Proposition A.1. Let $Q' \in \Delta_K^{(2)}$ be a mean-preserving spread of $Q \in \Delta_K^{(2)}$, i.e., let $\Theta \sim Q$, and $\Theta' \sim Q'$ be two random vectors such that we have $\Theta' \stackrel{d}{=} \Theta + \mathbf{Z}$, for some random vector \mathbf{Z} with $\mathbb{E}[\mathbf{Z} \mid \sigma(\Theta)] = 0$ almost surely.

Now, define

$$EU(Q) = \mathbb{E}_Q[D_{KL}(\mathbf{\Theta} \parallel \bar{\boldsymbol{\theta}})], \tag{23}$$

where $D_{KL}(\mathbf{\Theta} \parallel \bar{\boldsymbol{\theta}})$ denotes the Kullback-Leibler (KL) divergence of $\mathbf{\Theta}$ from its mean $\bar{\boldsymbol{\theta}}$. Then the claim is that EU(Q') > EU(Q).

Proof. First, note that $D_{KL}(\boldsymbol{\Theta} \parallel \bar{\boldsymbol{\theta}})$ is a convex function of $\boldsymbol{\Theta}$ since $\bar{\boldsymbol{\theta}} \in \Delta_K$ is a constant. Given that $\boldsymbol{\Theta}' \stackrel{d}{=} \boldsymbol{\Theta} + \boldsymbol{Z}$ and $\mathbb{E}[\boldsymbol{Z} \mid \sigma(\boldsymbol{\Theta})] = 0$ almost surely, it follows that $\mathbb{E}_{Q'}[\boldsymbol{\Theta}' \mid \sigma(\boldsymbol{\Theta})] = \boldsymbol{\Theta}$.

Jensen's inequality states that for a strict convex function f and a non-constant random vector Y, we have $\mathbb{E}[f(Y)] > f(\mathbb{E}[Y])$. Then Jensen's inequality implies:

$$\mathbb{E}_{Q'}[D_{KL}(\boldsymbol{\Theta}'\|\bar{\boldsymbol{\theta}})\,|\,\sigma(\boldsymbol{\Theta})] > \underbrace{D_{KL}(\mathbb{E}_{Q'}[\boldsymbol{\Theta}'\,|\,\sigma(\boldsymbol{\Theta})]\,\|\,\bar{\boldsymbol{\theta}})}_{=D_{KL}(\boldsymbol{\Theta}\,\|\bar{\boldsymbol{\theta}})} \quad \text{a.s.}$$

By this we get

$$\mathbb{E}_{Q'}[D_{KL}(\boldsymbol{\Theta}' \parallel \bar{\boldsymbol{\theta}})] = \mathbb{E}_{Q}[\mathbb{E}_{Q'}[D_{KL}(\boldsymbol{\Theta}' \parallel \bar{\boldsymbol{\theta}}) \mid \sigma(\boldsymbol{\Theta})]] > \mathbb{E}_{Q}[D_{KL}(\boldsymbol{\Theta} \parallel \bar{\boldsymbol{\theta}})], \tag{24}$$

by the law of total expectation. This concludes the proof.

Proof of Theorem 3.1. We prove that the entropy-based uncertainty measures (17), (18), and (19) satisfy Axioms A0, A1, A2 (only for TU), A3 (strict version), A4 (strict version), A6, and A7 of Section 2.2.

- A0: This property holds true since entropy $H(\cdot)$ and KL-divergence $D_{KL}(\cdot||\cdot)$ are non-negative.
- A1: Let $Q = \delta_{\boldsymbol{\theta}} \in \Delta_K^{(2)}$ be a Dirac measure on $\boldsymbol{\theta} \in \Delta_K$. Since $D_{KL}(\theta_k \mid\mid \bar{\theta}_k)] = 0$ if and only if $\theta_k = \bar{\theta}_k$ and consequently $\mathbb{E}_{Q_k}[D_{KL}(\Theta_k \mid\mid \bar{\theta}_k)] = 0$ for all $k \in \{1, \dots, K\}$ the claim holds true.
- A2: First we show that the function $U(\theta) = \sum_{k=1}^K H(\theta_k)$ is strictly concave on Δ_K with unique maximizer $\beta = (1/K, \dots, 1/K)$. We observe that

$$\nabla^{2}U(\boldsymbol{\theta}) = \begin{bmatrix} -\left[\frac{\log(2)}{\theta_{1}} + \frac{\log(2)}{1-\theta_{1}}\right] & 0 & \cdots & 0 \\ 0 & -\left[\frac{\log(2)}{\theta_{2}} + \frac{\log(2)}{1-\theta_{2}}\right] & \cdots & 0 \\ \vdots & \vdots & \ddots & \vdots \\ 0 & 0 & \cdots & -\left[\frac{\log(2)}{\theta_{K}} + \frac{\log(2)}{1-\theta_{K}}\right] \end{bmatrix}$$

is negative definite. To find the maximizer, we consider the Lagrangian dual:

$$\max_{\boldsymbol{\theta} \in \Delta_k, \lambda} U^*(\boldsymbol{\theta}, \lambda) = \max_{\boldsymbol{\theta} \in \Delta_k, \lambda} U(\boldsymbol{\theta}) + \lambda \left(\sum_{k=1}^K \theta_k - 1 \right).$$

The first-order conditions are

$$\frac{\partial U^*(\boldsymbol{\theta}, \lambda)}{\partial \theta_k} = \log_2(\theta_k) - \log_2(1 - \theta_k) + \lambda = 0, \ k \in \{1, ..., K\} \text{ and } \sum_{k=1}^K \theta_k = 1,$$

which are solved by $\boldsymbol{\theta} = (1/K, \dots, 1/K)$ and $\lambda = \log_2 \frac{K-1}{K} - \log_2 \frac{1}{K}$. This implies that TU is maximized for $Q \in \Delta_K^{(2)}$ such that $\mathbb{E}[\Theta_k] = 1/K$ for all $k \in \{1, \dots, K\}$. The latter holds true for Q being the uniform distribution on $\Delta_K^{(2)}$.

Thus, for any $Q\in \Delta_K^{(2)}$ satisfying $\mathbb{E}[\Theta_k]=1/K$ for all $k\in\{1,\ldots,K\}$ we obtain

$$TU(Q) = \log_2(K) + (K-1)\log_2(K/(K-1)).$$

It is easy to show that the maximum of EU aligns with that of TU. Assume, for the sake of argument, that EU is maximal for $Q_{\rm Unif}$ being the uniform distribution on $\Delta_K^{(2)}$. Since TU decomposes additively in AU and EU, it follows that ${\rm AU}(Q_{\rm Unif})=0$. However, given that ${\rm AU}(Q_{\rm unif})>0$, this leads to a contradiction, demonstrating that EU cannot be maximal for $Q_{\rm Unif}$.

- A3: Let $Q' \in \Delta_K^{(2)}$ be a mean-preserving spread of $Q \in \Delta_K^{(2)}$, i.e., let $\Theta \sim Q, \Theta' \sim Q'$ be two random variables such that $\Theta' \stackrel{d}{=} \Theta + \mathbf{Z}$, for some random variable \mathbf{Z} with $\mathbb{E}[\mathbf{Z} \mid \sigma(\Theta)] = 0$ almost surely. Applying Proposition A.1 yields $\mathbb{E}_{Q_k'}[D_{KL}(\Theta_k' \parallel \bar{\theta}_k)] > \mathbb{E}_{Q_k}[D_{KL}(\Theta_k \parallel \bar{\theta}_k)]$ for all $k \in \{1, \ldots, K\}$ and with that $\mathrm{EU}(Q') > \mathrm{EU}(Q)$.
 - Since we have by definition $\mathrm{TU}(Q') = \sum_{k=1}^K \mathrm{H}(\mathbb{E}_{Q_k'}[\Theta_k'])$, and $\mathbb{E}_{Q_k'}[\Theta_k'] = \mathbb{E}_{Q_k}[\Theta_k]$ for all $k \in \{1,\ldots,K\}$ by the mean-preserving spread assumption, $\mathrm{TU}(Q') = \mathrm{TU}(Q)$ follows.
- A4: Let Q' be a spread-preserving center shift of Q such that $\mathbb{E}[\Theta'] = \lambda \mathbb{E}[\Theta] + (1 \lambda)(1/K, \dots, 1/K)^{\top}$ for some $\lambda \in (0,1)$. Because also $\Theta' = \Theta + z$ with $z \neq 0$, this implies $\mathbb{E}[\Theta] \neq (1/K, \dots, 1/K)^{\top}$. From the proof of A2 we know that $(1/K, \dots, 1/K)$ maximizes $\sum_{k=1}^K \mathrm{H}(\theta_k)$ and concavity of H implies $\mathrm{TU}(Q') > \mathrm{TU}(Q)$.

For AU, we start with the following observation: because $\Theta' = \Theta + z$, the equality

$$\mathbb{E}[\mathbf{\Theta}'] = \lambda \mathbb{E}[\mathbf{\Theta}] + (1 - \lambda)(1/K, \dots, 1/K)^{\top}$$

can be rearranged to

$$z = (\lambda - 1)\mathbb{E}[\boldsymbol{\Theta}] + (1 - \lambda)(1/K, \dots, 1/K)^{\top},$$

and, thus,

$$\mathbf{\Theta}' = \mathbf{\Theta} + \mathbf{z} = \lambda \underbrace{(\mathbf{\Theta}/\lambda + (1 - 1/\lambda)\mathbb{E}[\mathbf{\Theta}])}_{-\cdot\widetilde{\mathbf{\Theta}}} + (1 - \lambda)(1/K, \dots, 1/K)^{\top}.$$

We now get

$$\begin{split} \sum_{k=1}^K \mathbb{E}[\mathbf{H}(Y_k \mid \Theta_k')] &\geq \sum_{k=1}^K \lambda \mathbb{E}[\mathbf{H}(Y_k \mid \tilde{\Theta}_k)] + (1 - \lambda) \mathbb{E}[\mathbf{H}(Y_k \mid (1/K, \dots, 1/K)^\top)] \\ &\geq \sum_{k=1}^K \mathbb{E}[\mathbf{H}(Y_k \mid \tilde{\Theta})] + (\lambda - 1) \mathbb{E}[\mathbf{H}(Y_k \mid \mathbb{E}[\boldsymbol{\Theta}])] + (1 - \lambda) \mathbb{E}[\mathbf{H}(Y_k \mid (1/K, \dots, 1/K)^\top)] \\ &> \sum_{k=1}^K \mathbb{E}[\mathbf{H}(Y_k \mid \Theta_k)], \end{split}$$

where the first two inequalities follow from Jensen's inequality for concave functions, and the last from the fact that the entropy is maximal at the barycenter $(1/K, \dots, 1/K)$ (shown in A2). The inequality is strict because $\mathbb{E}[\Theta] \neq (1/K, \dots, 1/K)^{\top}$ as shown above.

A6: Let $\delta_m \in \Delta_{\delta_m}$, such that we have

$$AU(\delta_m) = \sum_{k=1}^K \mathbb{E}[H(Y_k \mid \Theta_k)]$$

$$= \sum_{k=1}^K \sum_{y_k \in \{0,1\}} H(\delta_{y_k}) \lambda_{y_k}(\delta_{y_k})$$

$$= 0.$$

where the last equation holds true, since $H(\delta_{y_k}) = 0$ for all $y_k \in \{0, 1\}$ and $k \in \{1, \dots, K\}$.

A7: Let $Q \in \Delta_K^{(2)}$ and denote by $Q_{|\mathcal{Y}_1}$ and $Q_{|\mathcal{Y}_2}$ the corresponding marginalized distribution, where \mathcal{Y}_1 and \mathcal{Y}_2 are partitions of \mathcal{Y} . It holds

$$\begin{split} \mathrm{TU}_{\mathcal{Y}}(Q) &= \sum_{k \in \mathcal{Y}} \mathrm{H}(\mathbb{E}_{Q_k}[\Theta_k]) = \sum_{k \in \mathcal{Y}_1} \mathrm{H}(\mathbb{E}_{Q_k}[\Theta_k]) + \sum_{k \in \mathcal{Y}_2} \mathrm{H}(\mathbb{E}_{Q_k}[\Theta_k]) \\ &= \mathrm{TU}_{\mathcal{Y}_1}(Q_{\mid \mathcal{Y}_1}) + \mathrm{TU}_{\mathcal{Y}_2}(Q_{\mid \mathcal{Y}_2}), \end{split}$$

similarly the same holds for AU. Due to the additive decomposition the claim is also true for EU.

This concludes the proof. \Box

Proof of Theorem 3.2. We prove that variance-based uncertainty measures (20), (21), and (22) satisfy Axioms A0, A1, A2 (only for TU), A3 (strict version), A4 (strict version) and A5–A7 of Section 2.2.

A0: This property holds trivially true.

- A1: Let $Q = \delta_{\theta} \in \Delta_K^{(2)}$ be a Dirac measure on $\theta \in \Delta_K$. Then $\mathrm{EU}[\delta_{\theta}] = 0$ holds trivially true, since $\mathrm{Var}_{Q_k}[\Theta_k] = 0$ for all $k \in \{1, \dots, K\}$. The other direction follows similarly.
- A2: First we show that the function $V(\theta) = \sum_{k=1}^K \theta_k (1 \theta_k)$ is strictly concave on Δ_K with unique maximizer $\beta = (1/K, \dots, 1/K)$. It holds

$$\nabla^2 V(\boldsymbol{\theta}) = -2\mathrm{diag}(1,\ldots,1).$$

which is negative definite. To find the maximizer, we consider the Lagrangian dual:

$$\max_{\boldsymbol{\theta} \in \Delta_K, \lambda} V^*(\boldsymbol{\theta}, \lambda) = \max_{\boldsymbol{\theta} \in \Delta_K, \lambda} V(\boldsymbol{\theta}) + \lambda \left(\sum_{k=1}^K \theta_k - 1 \right).$$

The first-order conditions are

$$\frac{\partial V^*(\boldsymbol{\theta}, \lambda)}{\partial \theta_k} = 1 - 2\theta_k + \lambda = 0, \ k \in \{1, \dots, K\} \text{ and } \sum_{k=1}^K \theta_k = 1,$$

which are solved by $\theta = \beta$ and $\lambda = -(K-2)/K$. This implies that TU is maximized for any $Q \in \Delta_K^{(2)}$ such that $\mathbb{E}[\Theta_k] = 1/K$ for all $k \in \{1, \dots, K\}$. The latter holds true for Q being the uniform distribution on $\Delta_K^{(2)}$.

The proof that EU is not maximal for Q_{Unif} being the uniform distribution on $\Delta_K^{(2)}$ is completely analogous to the proof of A3 in Theorem 3.1.

A3: Let $Q' \in \Delta_K^{(2)}$ be a mean-preserving spread of $Q \in \Delta_K^{(2)}$, i.e., let $\Theta \sim Q, \Theta' \sim Q'$ be two random variables such that $\Theta' \stackrel{d}{=} \Theta + \mathbf{Z}$, for some random variable \mathbf{Z} with $\mathbb{E}[\mathbf{Z} \mid \sigma(\Theta)] = 0$ almost surely. Then, we have the following:

$$EU(Q') = \sum_{k=1}^{K} Var(\Theta_k + Z_k)$$
(25)

$$= \sum_{k=1}^{K} \operatorname{Var}(\Theta_k) + \operatorname{Var}(Z_k) + 2\operatorname{Cov}(\Theta_k, Z_k)$$
 (26)

$$= \mathrm{EU}(Q) + \sum_{k=1}^{K} \mathrm{Var}(Z_k) \tag{27}$$

$$> \mathrm{EU}(Q)$$
 (28)

Note that the equality (27) holds true, since we know that $\text{Cov}(\Theta_k, Z_k) = 0$. To see this, observe that we have $\mathbb{E}[\Theta_k Z_k] = \mathbb{E}[\mathbb{E}[\Theta_k Z_k \,|\, \sigma(\Theta_k)]] = 0$ due to the mean-preserving spread assumption. Similarly, we know that $\mathbb{E}[Z_k] = 0$, such that we have $\text{Cov}(\Theta_k, Z_k) = \mathbb{E}[\Theta_k Z_k] - \mathbb{E}[\Theta_k]\mathbb{E}[Z_k] = 0$. The inequality (28) is strict since by assumption $\max_k \text{Var}(Z_k) > 0$.

Since we have $\mathbb{E}[\Theta] = \mathbb{E}[\Theta']$ by assumption, the weak version of A3 holds for TU.

A4: Let Q' be a spread-preserving location shift of Q such that $\mathbb{E}[\Theta'] = \lambda \mathbb{E}[\Theta] + (1 - \lambda)(1/K, \dots, 1/K)^{\top}$ for some $\lambda \in (0, 1)$. From the proof of A2 we know that $\beta = (1/K, \dots, 1/K)$ maximizes $\sum_{k=1}^K \theta_k (1 - \theta_k)$, which in turn immediately implies $\mathrm{TU}(Q') > \mathrm{TU}(Q)$. The inequality for AU is then implied by $\mathrm{EU}(Q') = \mathrm{EU}(Q)$ (Axiom A5).

A5: Let $\Theta \sim Q$, and $(\Theta + z) \sim Q'$, where $z \neq 0$ is a constant. Then, we observe

$$\begin{aligned} \mathrm{EU}(Q') &= \sum_{k=1}^{K} \mathrm{Var}(\Theta_k + z_k) \\ &= \sum_{k=1}^{K} \mathbb{E}[((\Theta_k + z_k) - \mathbb{E}[\Theta_k + z_k])^2] \\ &= \sum_{k=1}^{K} \mathbb{E}[(\Theta_k - \mathbb{E}[\Theta_k])^2] \\ &= \mathrm{EU}(Q). \end{aligned}$$

A6: With $\delta_m \in \Delta_{\delta_m}$ we have

$$AU(\delta_m) = \sum_{k=1}^K \mathbb{E}[\Theta_k (1 - \Theta_k)]$$
$$= \sum_{k=1}^K \lambda_k (1 - 1) + (1 - \lambda_k)(0 - 0)$$
$$= 0$$

A7: Let $Q \in \Delta_K^{(2)}$ and further denote by $Q_{|\mathcal{Y}_1}$ and $Q_{|\mathcal{Y}_2}$ the corresponding marginalized distribution, where \mathcal{Y}_1 and \mathcal{Y}_2 are partitions of \mathcal{Y} . It holds

$$\begin{aligned} \mathrm{TU}_{\mathcal{Y}}(Q) &= \sum_{k \in \mathcal{Y}} \mathrm{Var}(Y_k) = \sum_{k \in \mathcal{Y}_1} \mathrm{Var}(Y_k) + \sum_{k \in \mathcal{Y}_2} \mathrm{Var}(Y_k) \\ &= \mathrm{TU}_{\mathcal{Y}_1}(Q_{\mid \mathcal{Y}_1}) + \mathrm{TU}_{\mathcal{Y}_2}(Q_{\mid \mathcal{Y}_2}), \end{aligned}$$

similarly the same holds for AU. Due to the additive decomposition the claim is also true for EU.

This concludes the proof.

B EXPERIMENTAL DETAILS

In this section, we provide a detailed overview of the experimental setup to allow reproduction of the results.

The experimental code is written in Python 3.9 using the PyTorch [Paszke et al., 2019] library.

B.1 EXPERIMENTS ON ML DATA SETS

Data sets. For all data sets, we use the respective dedicated train-test splits. We only use pre-processing for the CIFAR10 data set. Each image is normalized using the mean and standard deviation per channel of the training set. Additionally, the training images are cropped randomly (while adding 4 pixels of padding on every border and randomly flipped horizontally).

Ensembles. The ensembles are built using two base models: a Convolutional Neural Network (CNN) and a ResNet18 [He et al., 2016]. The CNN has two convolutional layers followed by two fully connect layers. The convolutional layers have 32 and 64 filters of 5 by 5 and the fully connected layers have 512 and 10 neurons, respectively. The layers have ReLU activations and the last layer uses a softmax function to output probabilities. The ResNet18 model has a fully connected last layer of 10 units and a softmax function to generate probabilities for 10 classes. The output of the ensemble is generated by averaging over the outputs of the individual ensemble members.

Accuracy-Rejection Curves

We train 5 CNNs on FMNIST, MNIST and KMNIST and 5 ResNets on CIFAR10 and SVHN. We use Adam [Kingma and Ba, 2015] with the default hyper-parameters to train the CNNs in 10 epochs for MNIST and 20 epochs for FMNIST and KMNIST using a batch size of 256. We train the ResNets using stochastic gradient descent with weight decay set to 10^{-4} , momentum at 0.9, and a learning rate of 0.1, setting the learning rate to 0.001 at epoch 20 and to 0.0001 at epoch 25. The models are trained for 30 epochs in total. The ARCs are then generated using the test set.

Out-of-Distribution Detection

We, again, train 5 CNNs on FashionMNIST and 5 ResNets on CIFAR10 using the same setup as for the ARCs. The epistemic uncertainty is computed on the test sets of the corresponding data sets without applying any data augmentation.

B.2 EXPERIMENTS ON MEDICAL IMAGES

Data set. We use a publicly available PET/CT image data set [Gatidis et al., 2022] with respective dedicated train-test splits. During the preprocessing, we extract 2D images as coronal slices from the 3D PET and CT image volumes. Furthermore, each image is resized to 400x400 pixels, normalized using the mean and standard deviation per channel of the training set and stacked into a three channel image consisting of a PET, CT, and fusion channel. The final data set consists of 96000 2D images coming from 1014 patients.

Ensembles. The ensembles are built using a ResNet50 [He et al., 2016]. The ResNet50 model has a fully connected last layer of 4 units and a softmax function to generate probabilities for 4 classes. The output of the ensemble is generated by averaging over the outputs of the individual ensemble members. We use Adam [Kingma and Ba, 2015] to train each model with a cross entropy loss for 40 epochs with a learning rate of 0.001 and a batch size of 50. All models are evaluated on a separate test set.

Accuracy-Rejection Curves

We train 5 ResNets on the PET/CT image data set. We use Adam [Kingma and Ba, 2015] to train each model with a cross entropy loss for 40 epochs with a learning rate of 0.001 and a batch size of 50. The ARCs are then generated using the test set.

C ADDITIONAL RESULTS

In this section, we report on experiments that we perform in addition to the ones presented in the main paper.

C.1 LABEL-WISE UNCERTAINTIES

Figure 4 provides additional medical images with the highest total, aleatoric, and epistemic uncertainties. In Figure 5 we show additional images with the highest total, aleatoric, and epistemic uncertainties for the MNIST data set.

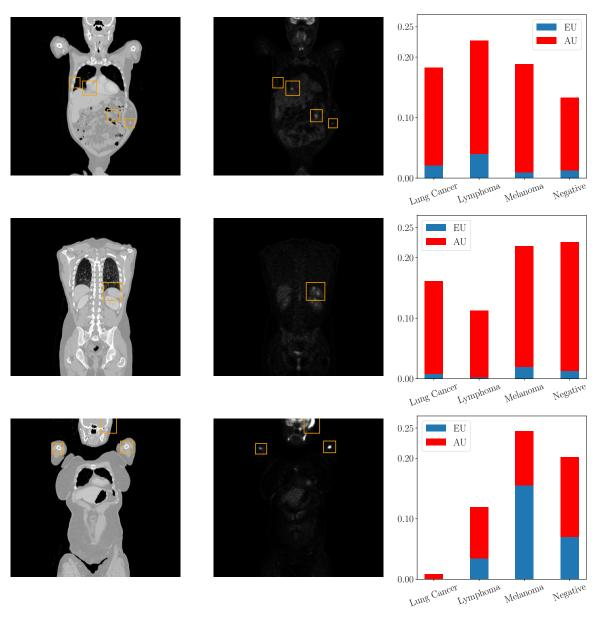


Figure 4: Medical image examples with highest total (top), aleatoric (middle) and epistemic uncertainties (bottom) and their corresponding label-wise uncertainties.

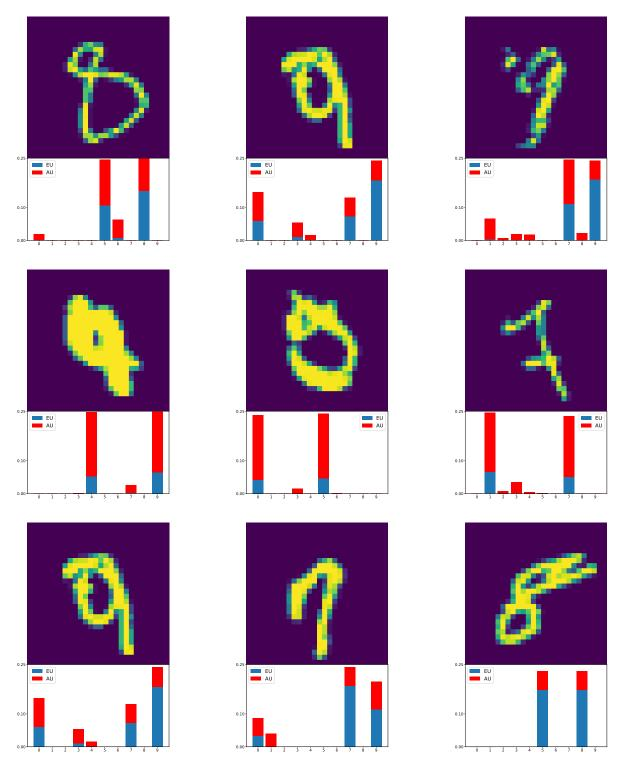


Figure 5: MNIST instances with highest total (top), aleatoric (middle) and epistemic uncertainties (bottom) and their corresponding label-wise uncertainties.

C.2 ACCURACY-REJECTION CURVES

We train an ensemble of 5 neural networks on the data sets using the setup outlined in Section B. Figure 6 shows the accuracy-rejection curves for the medical data (left) and the FMNIST data set (right). The accuracies are reported as the mean over five runs and the standard deviation is depicted by the shaded area.

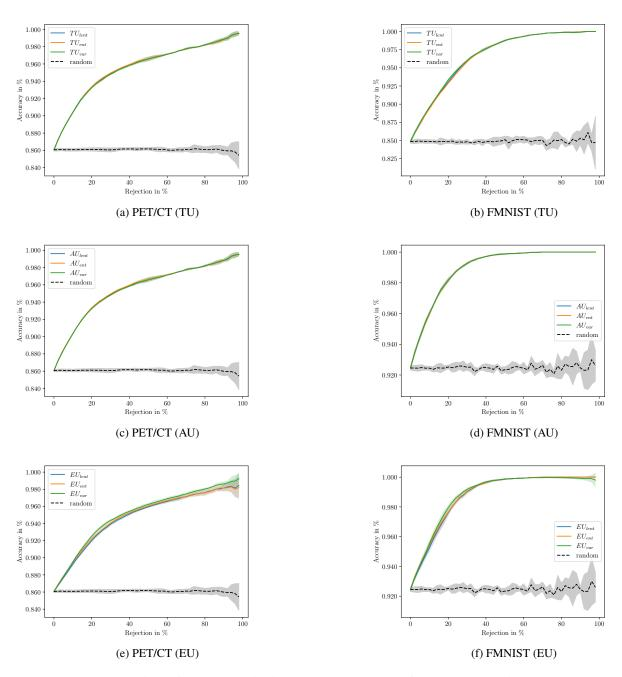


Figure 6: Accuracy-rejection curves on PET/CT (left) and FMNIST (right).

We observe similar results as the one presented in the main paper. The label-wise entropy-based and variance-based measures show very similar behavior to the (usual) entropy measures, increasing monotonically for almost every measure.